

Next Generation 4" Smart Desktop Printer



# CT4-LX



# Smart & intuitive mini label printer designed for stress-free usage across diverse worksites

With economic diversification creating skilled labour shortage and increase in job market competitiveness, businesses are facing the common challenge of procuring & retaining human resources. This increases the need to improve productivity using smaller and more diverse teams. Taking our customer needs into consideration, SATO designed CT4-LX to be easy to use for operators of varying skill levels, in a space-saving manner, widely across many sectors and geographic regions.

#### **KEY APPLICATIONS:**



Deliver simple and efficient printing on the shop floor where space is at a premium

#### Retail

CT4-LX makes printing on the shop floor simple and efficient in key areas such as ad-hoc price changes & discounts, goods return labelling and stocktaking. With its UHF and HF RFID options, this printer enables retailers to enhance traceability through re-labelling products with RFID labels and tags.

RFID label on tag & Markdown label





## Boost efficiency in a complex supply chain

### **Transport & Logistics**

Labels required through the supply chain including goods receiving, racks and returned goods labels can be printed efficiently by CT4-LX. It enables user to register media profiles with print settings of commonly printed labels and comes with major competitive emulations for seamless fit into existing workflows.

Shipping label & put-away label





# Simplify label printing and reduce costs with onboard printing intelligence



Enhance accuracy and productivity with easy label management across global operations



Minimise downtime and achieve stable operations with proactive preventative maintenance



Save time and improve efficiency with HF/UHF RFID printing and encoding using SATO RF Analyze



Provide peace of mind when traceability, visibility and clear labelling are critical

### **Food Industry**

Identification of ingredients, allergens and products, preparation instructions and more are made clear and simple with SATO's printing solutions. CT4-LX helps user save time, money and prevent potential litigation by reducing risk of tainted or spoiled food, alongside significant food waste reduction.

Ingredient label & Food rotation label





Drive accuracy and efficiency to enhance safety and satisfaction of patients and consumers

#### Healthcare

From patient registration, lab tracking and asset management within healthcare facilities to the manufacturing, dispensing and distribution of pharmaceutical products, this next generation intelligent printer delivers accuracy and efficiency for users and enhances safety of patients and consumers.

Medicine label with GS1 code & Specimen label

# **Key Features**



# Simple Operation

### Intuitive user experience with 4.3 inch colour touch screen & user-friendly menu

Colour display and simple icons make menu easy to understand and navigate. Menu is available in 31 languages, making it suitable for companies with multi-national users to operate by simply adjusting language settings of printer.



#### Onboard guidance videos

Useful for operator training, our onboard quidance videos are also easily accessible when operator encounters error. This helps to speed up troubleshooting to minimise downtime







Guidance video shows step-by-step label loading procedure

# Functional Design

## Hassle-free media & ribbon set up

Wider opening of top cover enables easier loading of labels and ribbons. Rear cover is designed for effortless loading of fanfold media.

### Space-saving & easy to install

WCT4-LX occupies smaller installation area compared to other similar models in the market due to its compact size and recessed ports at the back of the printer. Printer installation is more convenient due to easy accessibility of cover open button from the front.



Wide opening of top cover for media loading



Fanfold media loading from the rear





Space-saving recessed ports

# Efficient, Cost-effective

#### Easy & efficient print setup with media profile registration

Register settings of commonly printed label types as Media Profiles to appear on home screen for easy selection in future. Enjoy significant time savings and minimise error especially when multiple label types are printed by one printer.



### Eco-friendly printing with zero label wastage

Label waste prevention function enables user to print from the first label onwards.



# Flexible, Global-ready

### Enhanced connectivity with multiple interface support

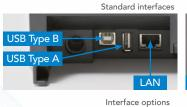
With multiple interfaces, CT4-LX offers enhanced usability as user can easily connect printer to a wide range of external devices.















### Model lineup for various print modes

CT4-LX comes with various optional accessories such as cutter, dispenser, etc. to suit different print modes. The availability of linerless model\* makes this printer an ideal choice for eco-conscious users to use labels with no backing paper.







Dispenser mode



Linerless model

### Suitable for global implementation

CT4-LX is available in most\* countries we serve and comes with 31 display languages and 47 print languages. Ideal for operation across geographic regions, this model is also good for printing labels of a range of languages such as export labels and more.



\* For availability in your market, please contact your local SATO office

# **SATO Application Enabled Printing**



#### Expand the scope of your label printing applications with AEP

AEP is a powerful on-board intelligence which enables customisation of printer operations to significantly simplify labelling processes and reduce business costs.

# Leverage CT4-LX large colour touch screen with AEP for intuitive standalone printing



- Minimal equipment needed for printing helps user save installation and maintenance costs.
- Intuitive operation reduces errors and training required for users.





#### Easy connectivity to peripheral devices

With easy connectivity of 1D & 2D barcode readers, indicator lights, web cameras and weight scales directly to CT4-LX via Bluetooth or USB, user can perform a wider scope of label printing applications.



### **Application Examples:**

#### Admission / Entrance ticket printing

Visitor registers for event online and receives a QR code. This QR code is scanned at entrance and organiser issues a ticket printed by CT4-LX.







#### Label printing with weight verification

Weight of item(s) is measured by a scale directly connected to CT4-LX and verified against database. Once weight is verified, printer will issue label for the item(s).







#### Delivery label printing

To self-arrange delivery service for items purchased at retail store, customer scans membership card for CT4-LX to print delivery label.



Match customer data

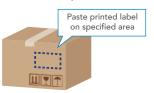
1D / 2D barcode reader

) >>> Database



#### Label printing with operational guidance

Enhance operation speed and accuracy by displaying instructions on CT4-LX colour screen to guide user to apply printed label on the correct area of the product box.



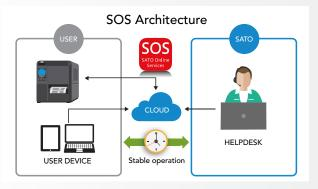


# IoT Services for Smart Print Management



#### Cloud-based IoT solution to keep your operations running & visible

SOS is a service that makes use of IoT to monitor SATO printers at customer sites 24/7 and enable proactive servicing before issues become critical.



- Minimise downtime through proactive preventative maintenance
- Keep all printers visible on dashboard to achieve efficiency
- Use SOS to manage all your IT assets on site

CUT PRINTER DOWNTIME BY

\*Based on survey conducted by SATO in Japan 86%





#### Cloud-based data management service

SATO App Storage\* solves customer challenges with managing label printing applications to achieve higher productivity. Enjoy peace of mind and efficiency with up-to-date data anytime, anywhere.



- Keep label data accurate for printing
- · Control users with different authority levels
- Track downloads of label printing applications and more!

\* For availability in your market, please contact your local SATO office.







# Bring efficiency and productivity to the next level with CT4-LX RFID model

RFID models are available for users across various sectors to boost the efficiency of their operations and productivity of their workers.

UHF RFID model : Supports ISO/IEC 18000-63 HF RFID model : Supports ISO/IEC 15693, ISO/IEC 14443 Type A/FeliCa Lite





\* For availability in your market, please contact your local SATO office.

# Achieve greater stability and time savings in RFID printing and encoding with new SATO RF Analyze function

- CT4-LX RFID model can read and encode RFID labels in UHF and HF bands.
- In order to write labels stably with a printer, individual configuration settings are typically required for each type of RFID label.
- Now with the CT4-LX RFID, SATO RF Analyze enables the printer to read and encode UHF RFID labels automatically for fast, stable encoding.

# CT4-LX Technical Specification

PRINTING SPECIFICA	ATION		, <u> </u>	
Printing Method		Direct Thermal / Thermal Transfer		
Print Mode			Continuous, Tear-off, Cutter, Dispenser, Linerless	
Print Resolution			8 dots/mm (203dpi)	12 dots/mm (305dpi)
Max. Print Speed		8ips (203mm/s) *Linerless mode: 4ips (101mm/s)	6ips (152mm/s) *Linerless mode: 4ips (101mm/s)	
Max. Print Area	Width		104mm (4.1")	
Length			2500mm (98.4")	1500mm (59.1")
Processor		32-bit Processor 1GHz		
Printer Memory			4GB ROM, 1GB RAM	
	IFICATION (Recommended to	use consumables	manufactured or supplied by SATO)	
Sensor Type			I-mark Sensor (Reflective ), Label Gap Sensor (Transmissive)	
Media Type		Roll or fan-fold die cut labels, plain paper face stock, synthetics and continuous stock, center alligned, face-in and face-out.		
Media Thickness		0.08 - 0.19 mm (80 – 190 μm) (0,031" - 0,075")		
Label Shape	Roll Diameter		Max. ø 128mm (5.0") on 40mm (1.5") core; Max. ø 115mm (4.5") for RFID Label	
	Wind Direction		Face Out / Face In (RFID: Face Out)	
Label Size (Without Liner)	Continuous	Width	22 – 115mm (0.87" – 4.53"), Including Liner 25 – 118mm (0.98" – 4.65")	
	Continuous	Length	7 – 397mm (0.28" – 15.63"), Including Liner 10 – 400mm (0.39" – 15.75")	
	Tear-Off	Width	22 – 115mm (0.87" – 4.53"), Including Liner 25 – 118mm (0.98" – 4.65")	
	lear-OII	Length	22 – 397mm (0.87" – 15.63"), Including Liner 25 – 400mm (0.98" – 15.75")	
	Cuttor / Discourse	Width	22 – 115mm (0.87" – 4.53"), Including Liner 25 – 118mm (0.98" – 4.65")	
	Cutter / Dispenser	Length	20 – 397 mm (0.87" – 15.63"), Including Liner 23 – 400mm (0.91" – 15.75")	
		Width	25 – 110mm (0.98" – 4.33")	
	Linerless	Length	25 – 100mm (0.98" – 3.94")	
Ribbon	Size		Max. Length: 100m (3937"), Max. Roll Diameter: 39mm (1.54"), Ribbon Width: 45 – 111 mm (1.77" – 4.37"), Core Diameter: 12.7mm (0. Wind Direction: Face Out	
FONTS / SYMBOLOG	SIES			
Internal Fonts	Standard Bitmap		U, S, M, WB, WL, XS, XU, XM, XB, XL, OCR-A, OCR-B, Japanese Kanji, Simplified/Traditional Chinese, Korean	
	Scalable Fonts		40 Scalable Fonts, Multi-National Language Support (47 Languages), Single and Double Byte Fonts (Korean, Chinese, Japanese)	
	Encoding		Major Latin and Pan-European Code Pages (WGL4 Compatible), GB18030 (Simplified), KSX1001 (Korean), BIG5 (Traditional), JIS, SHIF UTF-8 / UTF-16BE, Unicode	
Barcode	Linear		UPC-A, UPC-E, Code 39, Code 93, Code 128, G51-128 (UCC / EAN128), CODABAR (NW-7), ITF, Industrial 2 of 5, NEC Matrix 2 of 5, Mat of 5, MSI, Customer Barcode, POSTNET, UPC Add-on Code, BOOKLAND, USPS Code, GS1-DataBar Chmidirectional, GS1 DataBar Stacked, GS1 DataBar Expanded Stack	
	2D Symbologies		PDF417 Including Micro PDF, Maxi Code, GS1 Data Matrix, Datamatrix (ECC200), QR Code including Micro QR , Aztec code	
Composite Symbologies		EAN-8/13 Composite, UPC-A/E Composite, GS1 DataBar (Composite, Truncated Composite, Stacked Composite, Expanded Stacked Composite, Expanded Composite, Stacked Omnidirectional Composite, Limited Composite), GS1-128 Composite, GS1 DataBar Limited Composite (CC-A / CG-B / CC-C)		
Print Direction		Character Data and Barcode Rotation: 0°, 90°, 180°, 270°		
User Downloadable Fo	onts, Graphics or Formats		Max. 1GB	
INTERFACE CHARAC	TERISTICS AND INTEGRATIO	N		
l-4f	Standard Interfaces		USB 2.0 High Speed (Type A $\times$ 2 / B $\times$ 1), LAN (10BASE-T /	100BASE-TX / 1000BASE-T), NFC
Interfaces Optional Interfaces		RS-232C, WLAN (WiFi certified, IEEE802.11a/b/g/n/ac) and Bluetooth Ver 4.1		
Display Panel		4.3 TFT Full Colour (480 x 272), Resistive Touch Display		
Large Status LED			Blue / Red	
Multi-national Langua	ge Support		47 Languages and Scalable Print Fonts, 31 Languages for L	CD Menu
Remote Maintainence			SNMP Ver. 3, HTTPs	
Supported Printer Protocols		SBPL (SATO Barcode Printer Language), SZPL, SDPL, SIPL, STCL, SEPL		
OPERATING CHARAG			,= = ===============================	
Power Requirements			Input: AC100V~AC240V±10%, 50/60 Hz, (AC adapter) Out	put: DC24V ±5.0% 2.7A
	Operating		0 – 40 °C / 30 –80 % RH (Non Condensing)	
Environment	Storage		-10 – 60 °C / 15 – 90 % RH (Non Condensing)	
Dimensions			Width 178 mm x Depth 238 mm x Height 214 mm (7.0" x 9.4" x 8.42")	
Weight		3,4kg (7.5 lbs) (TT Model)		
MISCELLANEOUS				
Standards & Agency A	Approvals		IEC 60950, CE Marking, EN 60950-1, EN55032, EN 55024, ICES-003, BIS, RCM, CCC, SRRC, KC, SIRIM, IMDA, PTQC,	RE, Nemko-GS , cMETus, UL60950-1/CSA C22.2 No. 60950-1, FCC 15 (SUB B, C NBTC, DGPT, BSMI, NCC, NTC, EAC, IRAM, ENACOM, ANATEL, NOM, IFT
Functions – Useful features			Label Wastage Prevention, Media Profile, Auto Clone, SATO RF Analyze (SRA) for UHF RFID, SATO Online Services (SOS), 21 Preset Pri Maintenance Videos, 1GB Available Space for Storage of Customised Videos (Sound Playable with Onboard Speaker)	
Functions – Self Diagnosis Checking			Thermal Head Check, Label End Sensor, Ribbon Near-End and End Sensor, Test Print, Cover Open Detection	
OPTIONS Accessories			Cutter Linerless Cutter Dispenser Via DS 222C Via Building	me Clock Wireless I AN + Rhistoph Vit DEID HILE 9 HE (Coming Cor.)
Accessories  RFID SPECIFICATION	L (Ontional)		Cutter, Lineness Cutter, Dispenser Nt, K5-232C Att, Real-Til	me Clock, Wireless LAN + Bluetooth Kit, RFID UHF & HF (Coming Soon)
	- (optional)			
UHF	Standard		ISO/IEC 18000-63	



For more information, please contact your local SATO office, or visit:

satoeurope.com

